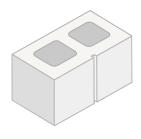
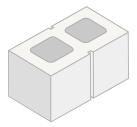
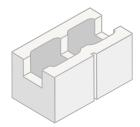
ARCHITECTURAL UNITS: 1-Score and 5-Score



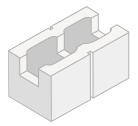
8 x 8 x 16 1-Score DSE



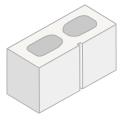
8 x 8 x 16 1-Score DSE, 2 Face**



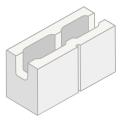
8 x 8 x 16 1-Score Bond Beam



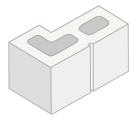
8 x 8 x 16 1-Score Bond Beam, 2 Face**



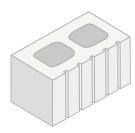
6 x 8 x 16 1-Score DSE**



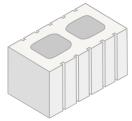
6 x 8 x 16 1-Score Bond Beam**



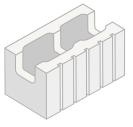
6 x 8 x 16 1-Score L-Return**



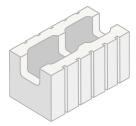
8 x 8 x 16 5-Score DSE



8 x 8 x 16 5-Score DSE, 2 Face**



8 x 8 x 16 5-Score Bond Beam



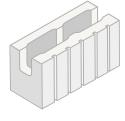
8 x 8 x 16 5-Score Bond Beam, 2 Face**



8 x 8 x 8 5-Score Half*



6 x 8 x 16 5-Score DSE**



6 x 8 x 16 5-Score Bond Beam**



6 x 8 x 16 5-Score L-Return**



6 x 8 x 8 5-Score Half**